

PGCPS

Overview of Family Support

September, 26, 2023

Family Support Center/Department of Special Education



PGCPS PRINCE GEORGE'S COUNTY BOARD OF EDUCATION

Judith Mickens-Murray, Chair

Lolita E. Walker, Vice Chair, District 9

David Murray, District 1

Jonathan Briggs, District 2

Pamela Boozer-Strother, District 3

Shayla Adams-Stafford, District 4

Zipporah Miller, Ed.D., District 5

Branndon D. Jackson, District 6

Kenneth F. Harris II, Eng.D., District 7

Madeline LaSalle Frazier, LCSW, Ed.S., District 8

Walter L. Fields, M.P.A, M.A., At Large Member

Juanita D. Miller, Ed.D., At Large Member


Jocelyn Route, MSW, At Large Member

Rayne Rivera-Forbes, Student Board Member

Millard House II, Secretary/Treasurer and Superintendent









The Family Support Center We are here to help you!

Mission Resources

Workshops/Calendar

<u>Consultations</u>

Najuma



SUBSCRIBE



Yvette



Beth



We are Growing!





Angela Salmeron Hernandez has joined our team as the new parent liaison.

Contact her at: Angela Salmeron Hernandez

Email: angela2.hernandez@pgcps.org

Phone: (301)431-5675

Najuma Louison - Social Work Intern (UMBC)
Contact her at: PG_Najuma Louison@pgcps.org

Phone: (301) 431-5675

Najuma joins us a a Social work intern for SY 23-24.

We are excited to welcome both ladies to our team!



What We Do



We help families:






- increase their awareness of community services.
- resolve concerns that they have related to their child's IEP.
- connect with resources and agencies that they may need to make informed decisions regarding their child's education.
- develop relationships with community partners that have resources to assist the family.



How We Do it

- Workshops
- Support groups
- Consultations
- Attendance at IEP Meetings
- Community outreach
- Conferences and Resource Fairs
- Newsletter
- Resource and Information

Dissemination





Here's How We Did - SY 2023-2024



Family Contacts: 298



IEP Meetings Attended: 53



Number of Conferences/
Resource Fairs: 3



Number of Workshops/Activities: 203

EVENTS

Number of schools identified through family contacts: 106

Maryland Special Education 2022-2023 Indicator 8 - Parent Survey Results PGCPS

Maryland Special Education 2022-2023 Indicator 8 Parent Survey Prince George's County Public Schools

Responses to Part B Indicator 8: Percent of parents with a child receiving special education services who report that schools facilitated parent involvement as a means of improving services and results for children with disabilities:

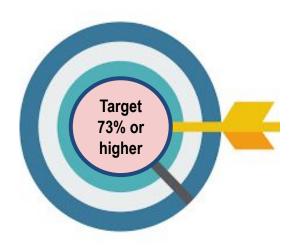
Preschool (ages 3-5): 84% (Confidence Interval: 80% to 89%)

School-Age (ages 6-21): 61% (Confidence Interval: 57% to 66%)

Preschool										
				2022		2023				
Total Mailed:				907	1,276					
Undeliverables:				5%	3%					
Adjusted Response Rate*:			' :	13%	21%					
	English		Spa	Spanish		Total				
	2022	2023	2022	2023	2022	2023				
Paper	40	42	14	8	54	50				
Online	55	195	3	17	58	212				
Total	95	237	17	25	112	262				

		Sc	hool-A	ge				
				2022		2023		
Total M	ailed:			12,762	2 :	12,728		
Undeliv	erables	:		2%		3%		
Adjusted Response Rate*:				5%		4%		
	English		Spanish		To	Total		
	2022	2023	2022	2023	2022	2023	- 16	
Paper	350	320	49	58	399	378		
Online	157	101	9	4	166	105		
Total	507	421	58	62	565	483		





School-Age Survey Question	% of Respondents Agreeing with this Statement		Criterion Met?*	
	2022 2023			
Q1 I am considered an equal partner with teachers and other professionals in planning my child's program.	75%	71%	Not Met	
Q2 I have been asked for my opinion about how well special education services are meeting my child's needs.	67%	64%	Not Met	
Q3 At the IEP meeting, we discussed how my child would participate in statewide assessments.	66%	64%	Not Met	
Q4 My child's school consistently implements all accommodations and modifications documented on my child's IEP.	66%	63%	Not Met	
Q5 All of my concerns and recommendations were documented on the IEP.	71%	68%	Not Met	
Q6 My child is educated in regular classes (general education) with supports, to the maximum extent appropriate.	67%	64%	Not Met	
Q7 I was given information about organizations that offer support for parents of students with disabilities.	62%	56%	Not Met	
Q8 I am comfortable asking questions and expressing concerns to school staff.	76%	73%	Met	
Q9 I was given all pertinent reports and evaluations related to my child prior to the IEP team meeting.	72%	68%	Not Met	
Q10 Written information I receive is written in words I understand.	76%	74%	Met	
Q11 I was given information about the curriculum and materials used with my child.	64%	62%	Not Met	
Q12 The transition outcomes developed for my child are appropriate to meet his/her needs.	66%	64%	Not Met	
Q13 Teachers and administrators seek out parent input.	67%	65%	Not Met	
Q14 Teachers and administrators show sensitivity to the needs of students with disabilities and their families.	67%	65%	Not Met	
Q15 Teachers and administrators expect parents to participate in decision making.	70%	69%	Not Met	
Q16 Teachers and administrators set a climate for acceptance of diversity.	69%	68%	Not Met	
Q17 Teachers and administrators answer any questions I have about Procedural Safeguards.	70%	68%	Not Met	
Q18 Teachers and administrators value my ideas and input.	69%	68%	Not Met	
Q19 Teachers and administrators ensure that students with disabilities have the same opportunities to learn and participate in school programs as students without disabilities (e.g., academics, fundraising events, sports, etc.).	71%	69%	Not Met	
Q20 The school and/or school system has a person on staff who is available to answer parents' questions.	71%	68%	Not Met	
Q21 The school and/or school system gives me enough information to know whether or not my child is making adequate progress.	67%	65%	Not Met	
Q22 The school and/or school system offers me training about special education issues.	54%	51%	Not Met	
Q23 The school and/or school system provides information on agencies that can assist my child in the transition from school.	56%	54%	Not Met	
Q24 The school and/or school system explains what options I have if I disagree with a decision of the school.	61%	56%	Not Met	

^{*}For the Preschool Survey, a criterion is met if the % of respondents agreeing with a response is 85.50% or more, for the School Aged Survey, a criterion is met if the % of respondents agreeing with a response is 73% or more.



Upcoming Events

Fall Mini Conference:

Learning Disabilities
Speaker: na'im madyun,
School Psychologist
Thursday, October 19, 2023



Dyslexia Speaker:

Dr. Joyce Cooper-Kahn Clinical Psychologist Thursday, November 2, 2023



Behavior Changes Support Group

Thursday, September 28, 2023

Thursday, October 26, 2023





IEP Backpack Series

Thursday, November 9, 2023

Thursday, January 11, 2024







Access Information -

Social Media



About PGCPS



Board

Enroll

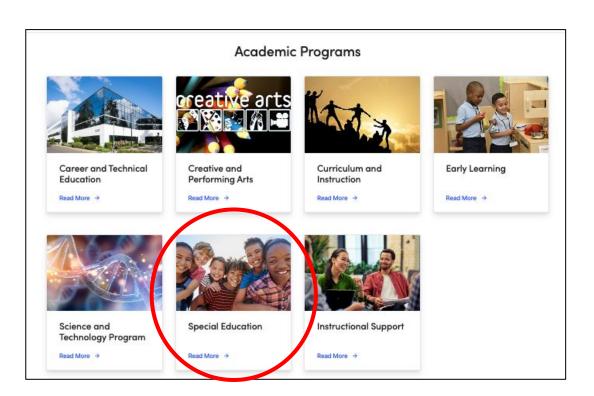
Newsroom

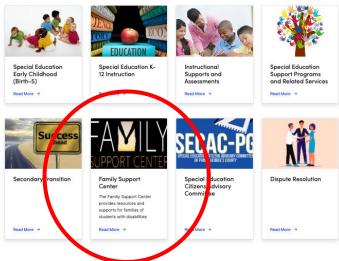
Offices

Schools

Careers

Contact Us





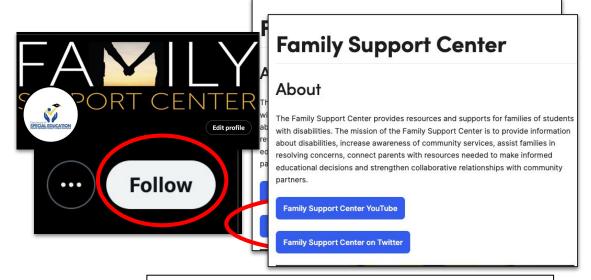


Access Information



PGCPS Special Education Family Support
@jhflcfamilysupport8892 115 subscribers 76 videos
More about this channel >

https://www.youtube.com/channel/UCt8Zw1SzUQrwC 4z3qnCUU9Q/



https://twitter.com/PGCPSSPED_FSC



Save The Date(s)

Parent Empowerment Conference

March 16 - April 20, 2024

> Save the date!

2nd Annual Autism Summit

April 20, 2024

Maryland Special Education Parent Survey

TBD 2024

PGCPS

Contact Us

Staff

- Beth Hayre- Instructional Specialist
- Angela Salmeron
 Hernandez- Parent Liaison
- Marsie Torchon- Program Coordinator ESY
- Yvette Young- Social
 Worker



Address

John Carroll Bldg (Room 3) 1400 Nalley Terrace Landover, Maryland 20785

Phone: (301) -431-5675

<u>Listserv</u> <u>Registration</u>

